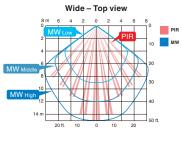




Simply flip the lens to change the shape of the detection area best suited to the installation site.

Wide Detection Area







Narrow and Long Detection Area



PIR mode only for narrow detection

Narrow - Top view 2 m 0 2 0 0 10 10 10 4 20 8 10 20 12 40 140 15 50 16 16 60 20

Superior detection performance

A new bespoke pyro has been specifically designed to create human-size detection areas and optimise detection sensitivity. For industry leading performance, FlipX Advanced sensors have a unique algorithm (SMDA) which can learn from the environment to discriminate popular causes of false alarms.









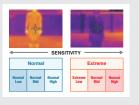






Super high sensitivity

Sensitivity can be set to extremely high to ensure consistent detection even in extreme temperatures.



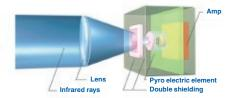
IR Anti-masking

Dual anti-masking feature that protects individually both PIR and microwave sensors generating an alert if they are covered.



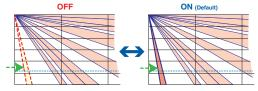
Double conductive shielding

OPTEX patented double conductive shielding allows FlipX Advanced sensors to block RFI and the visible light disturbance from sunlight or strong lamps, to focus on what matters.



Flexible mounting height and selectable look-down area

A selectable 'Down zone' switch allows to create a look down zone below the sensor. And its flexible mounting height between 2 - 3 m means they seamlessly blend into the aesthetics of buildings with higher ceilings.



Specifications

Part name		FLX-A-AM	FLX-A-DAM
Model name		Advanced	
Security grade		EN50131-2-2 (Grade 3)	EN50131-2-4 (Grade 3)
Mounting height		2.0 to 3.0 m (6'7" to 9'8")	
Coverage		Wide: 15 m (50 ft.) 85° Narrow: 24 m (80 ft.) 5°	Wide: 15 m (50 ft.) 85° (PIR only for Narrow setting)
Alarm period		2.0 ± 0.5 s	
Warm-up period		Approx. 60 s (LED blinks)	
LED indicator		Multiple: Warm-up / Green: Alarm and Masking detection / Yellow: Self test error / Red: Low voltage	
Power input		9.5 to 16 V DC	
Current draw		18 mA max. at 12 V DC	19 mA max. at 12 V DC
Relay output	Trouble	N.C. 24 V DC 0.1 A max. (Resistive load)	
	Alarm	N.C. 24 V DC 0.1 A max. (Resistive load)	
	Tamper	N.C. 24 V DC 0.1 A max. (Resistive load) (Open when the cover is removed.)	
Remote LED		✓	
Operation temperature		-20°C to +50°C(-4°F to +122°F)	-20°C to +45°C(-4°F to +113°F)
Temperature compensation		Digital	
Relative humidity		95% RH max.	
Dimension		H: 160 mm x W: 62 mm x D: 59 mm	
Weight		180 g (6.35 oz)	200 g (7.05 oz)

- Specifications and designs are subject to change without prior notice.
 These units are designed to detect an intruder and activate an alarm control panel. Being only a
- Insect units are designed to detect an introder and activate an atarm control panel. Being only a
 part of a complete system, we cannot accept responsibility for any damages or other consequences
 resulting from an intrusion.

Sensing Innovation

OPTEX CO., LTD. (JAPAN) www.optex.co.jp/e

OPTEX EMEA Security Headquarters

OPTEX EUROPE LTD (UK and Africa)
OPTEX Security B.V. (EU)
OPTEX Dubai Branch (Middle East)
W: www.optex-europe.com
E: marketing@optex-europe.com

Ease of installation



Optional wall or ceiling mount bracket

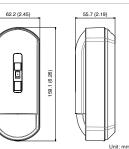
CW-G3

■ Vertically: -5 to 20° downward

■ Horizontally: +- 45°

Wall tamper detection





Dimensions

Web based manual for Advanced model





OPTEX SECURITY SAS

(France, French speaking North and West African countries)

W: www.optex-europe.com/fr
E: contact@optex-security.com

(Eastern Europe, Turkey)

W: www.optex-europe.com/pl

E: optex@optex.com.pl